





When we designed our range of gardening products we looked at your life from every angle.

Everything we learn from everything we do, goes into the development of our lawn and garden products, allowing us to create new technologies and new ways of solving problems. Not only making them the very best they can be, but making them a joy to use and own. So it's not just clever engineering, it's **ENGINEERING FOR**

CONTENTS

- Small Miimo HRM 40
- Miimo HRM 310 / 520 / 3000 07
- 11 Robotic mower installation service and accessories
- World of Honda Power Products

Small Miimo HRM 40

Our new Small Miimo takes the effort out of lawn maintenance, ensuring your garden looks pristine every day. An intelligent robotic mower, which calculates your garden's size, learns its layout and works out a mowing calendar all on its own. With the power to mow areas of up to 400m², there's no easier way to keep your lawn in perfect condition all year round.



THE RANGE

HRM 40



HRM 40 LIVE



SMALL MIIMO FEATURES



Smartphone App*

A simple and intuitive interface that allows you to review and control Miimo's cutting schedule, wherever you are.



Automatic Charging System

Small Miimo works for as long as you want. When needed, it heads directly to the docking station to recharge itself then gets straight back to work.



Micro Mulching

Small Miimo cuts grass clippings into minute particles so they drop down through the grass and act as fertiliser. No more walking grass through the house.



Map & Mow

Using the simple 4 step set up process, Map & Mow will calculate your garden size and create a mowing calendar. With logical cutting, it is the most intelligent way to manage small gardens.



Weatherproof

Small Miimo is IPX4 weatherproof and can tackle most wet wweather conditions.



Amazon Alexa*

Small Miimo now works with Amazon Alexa, so it can take it's orders verbally and notify you of its current status and next mowing schedule, making it even easier to achieve that flawlessly cut lawn.



SmartTimer*

Small Miimo can choose the best times to mow, based on real-time weather information, for example Miimo knows when your grass is growing rapidly and will automatically mow.



Place & Mow

Small Miimo can mow in small, hard to reach spaces, such as under garden furniture, by manually activating Miimo to mow in a precise area.



Mii-monitor 40 app*

Our smartphone app makes it easy to control Small Miimo's cutting habits. You can see when and how often it plans to mow your lawn – and make any adjustments you need to, from wherever you are.



Logical Cutting Pattern

Small Miimo systematically mows your lawn in 5m stripes, cutting efficiently and heading directly to the docking station when its done.



Place & Mow

Place & Mow allows you to mow those specific small sections which Small Miimo hasn't been able to reach, such as garden furniture areas, in either a 2 x 2m² or 3 x 3m².

Amazon Alexa*

Small Miimo now works with Amazon Alexa, so you can easily ask Small Miimo to start mowing your grass, pause or return to base and check the mowing status.



SmartTimer* In deciding when to mow, Small Miimo takes the weather into account – so it won't try to mow your lawn during heavy rain, or if it's been so dry that your grass won't have had the chance to grow.

Map & Mow

Through a simple set up process, Small Miimo will map your garden's layout, then calculate its size and create a mowing calendar. It knows when its power is running low and will always return to base in time to recharge, once charged Small Miimo will begin mowing from where it stopped.

Small Milmo HRM 40 / Live



















*Available on HRM 40 Live only.



The smart solution for the perfect lawn

Small Miimo is the smartest way to achieve the perfect lawn and to keep it that way every day, all year round.

It begins by mapping your entire lawn, then calculating its size before creating a bespoke mowing calendar. Thanks to its Smart Timer*, it will allow for changes in the weather and the speed at which your grass grows – and even stay in its base during heavy rain, to avoid damage.

With the ability to cut in a logical pattern, Small Miimo can cut stripes into your lawn quickly and efficiently, and for those small spaces which Small Milmo hasn't been able to reach, such as garden furniture areas, Place & Mow allows you to cut specific small sections with ease. With the Mii-monitor 40 app*, you can see how often Small Miimo plans to mow and make adjustments at any time. You can even control Small Miimo with your voice, as Small Miimo now works with Amazon Alexa*.

SPECIFICATION

HRM 40

MOWING AREA Up to 400m²

USER INTERFACE

Control Panel

HRM 40 Live

MOWING AREA Up to 400m²

USER INTERFACE Mii-monitor 40 app + Control Panel

Miimo HRM 310/520/3000

Miimo is our range of clever robotic lawnmowers that are completely autonomous and can look after your lawn without any assistance.



THE RANGE

HRM 310







HRM 3000



MIIMO FEATURES



Rapid Reaction Bump and Lift Sensors

Miimo can sense contact, stopping the moment it touches an object or pet, turning and continuing in a different direction. It can also detect lifting or tilting, stopping the blades for absolute safety.



Automatic Charging System

Miimo works for as long as you want. When needed, it heads off to recharge itself then gets straight back to work.



Micro Mulching

Miimo cuts grass clippings into minute particles so they drop down through the grass and act as fertiliser. No more walking grass through the house.



Zone Management

Zone management allows you to control when and where Miimo mows, to ensure complete coverage of your lawn, even in hard to reach areas.



Flexible Docking*

Flexible docking allows you to position the docking station in a variety of positions in your garden, including corners, narrow passages or on your patio.



Advanced Waterproofing*

Not only is Miimo safe to use in the rain (all models are weatherproof), the HRM 3000 can even be washed with a hose pipe.



Smartphone App*

A simple and intuitive interface that allows you to control Miimo via Bluetooth™ with your smartphone.



Electric Cutting Height Adjuster*

The cutting height can be adjusted electronically, directly from the smartphone app.

Flexible Docking System*

Miimo's unique docking station can be installed in any location on your lawn, whether this is under a bush, down a narrow strip of grass or in a tight corner - allowing you to position it discretely in your garden.

Mii-monitor App*

An intuitive and easy to use interface, which allows you to modify your Miimo's set-up via Bluetooth™ on your smartphone.



Waterproof

Miimo is fully waterproof and can tackle any weather, automatically mowing more often when grass is growing rapidly. The HRM 3000 can even be washed with a hose pipe.

Anti Theft Every Miimo can be protected with the use of a unique security code, which ensures it cannot be used by anyone else but

Slope capacity and uneven ground

Miimo is capable of cutting slopes of up to 25° with its high level of traction and grip. And thanks to its rapid reaction lift sensors, Miimo never gets stuck in a hole or uneven ground.

Every Miimo can be protected with the use of a unique security code, which ensures it cannot be used by anyone else but you. It stops and sounds an alarm as soon as it is lifted and only restarts once your pin number has been accepted.

Adjustable cutting height

You can easily adjust the cutting height to suit your lawn, from 20mm to 60mm. It can be adjusted electronically through the smartphone app with the HRM 3000 or manually with the HRM 310/520.

Safety, our priority


Milmo is equipped with sensors which stop the blades instantly when it detects any lifting or tilting. The 360° bump sensors modify its direction if an obstacle is detected, so it is safe to use around children or pets.

Miimo HRM 310 / 520









SPECIFICATION

HRM 310 MOWING AREA

Up to 1,500m²

SLOPE CAPACITY Up to **24**°

USER INTERFACE

Control Panel

HRM 520

MOWING AREA Up to 3,000m²

SLOPE CAPACITY Up to 24°

USER INTERFACE

Control Panel

Trust Miimo to take care of your lawn

The Miimo HRM 310 and 520 robotic lawnmower range is the innovative and easy way for you to keep your lawn in perfect condition all-year round, with minimal effort.

Miimo follows the layout of your garden, navigating between obstacles and mulching as it works to create a healthy, perfectly manicured lawn. It's powered by lithium batteries which are quiet and reliable, allowing it to be set to cut your lawn at night without disturbing you or your neighbours.

Miimo is robust enough to work in any weather and safe to use around pets, thanks to sensors which detect any lifting motion and stop the blades instantly. In fact, Miimo is so clever it even knows when to recharge itself via its own docking station.



Zone Micro Management Mulching





Rapid Reaction Bump & Lift Sensors

Advanced Sma Waterproofing app

Electric Cutting Height Adjustment



















HRM 3000

MOWING AREA Up to 4,000m²

SLOPE CAPACITY Up to 25°





A powerful solution for a beautiful lawn

The Honda HRM 3000 brings a whole world of new innovation to your garden and takes away a lot of the effort keeping your lawn in perfect condition, giving you more time to do the things you love to do.

Miimo does all it can to make your life easier. It's waterproof, so it can cut your grass in any weather and you can clean it with a hose pipe. It can even look after itself should it encounter a problem, by sending a report via the app to a cloud support system which allows your dealer to check it remotely. Bluetooth™ connectivity comes as standard, with no additional components to be installed.

The app has been designed to allow you to change settings, cutting height, start / stop or even drive Miimo by remote control. You can also access its monthly timer which allows you to stop Milmo cutting on a specific date. When it needs recharging it will automatically return to its docking station.

Installation Service

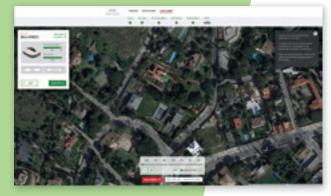
Leave it to the experts.

Your Authorised Miimo Dealer will offer you expert advice and will ask all the right questions to help you decide which model is best suited to your garden.

And, if you're not confident enough, or able to install your Miimo yourself, they can also deliver it to your home, install the docking station and boundary wires, and get your Miimo up and running for you, ready to look after your lawn. Installers are highly skilled and have followed specific training to ensure trouble free installation and operation, whatever the size or profile of your garden.







Introduce Miimo to your garden online

Simulate Miimo cutting your lawn.

Set Miimo to work in your garden with our clever Miimo lawn planner, which simulates Miimo navigating your own unique lawn.

It allows you to select the area you want Miimo to cut, customise its set-up and even suggest the model that is best suited to your garden.

Go to **www.honda.co.uk/miimo**, click on Lawn planner and follow the easy steps.

Miimo accessories

A wide range of accessories are available to ensure Miimo makes your life a little easier.



Miimo house

Miimo bag

Robotic mower specification

Use our handy table to compare our robotic mowers to choose the right model for you.

	міімо				
	HRM 40	HRM 40 LIVE	HRM 310	HRM 520	HRM 3000
	3	3	0	0	0
Area capacity	up to 400m²	up to 400m²	up to 1,500m ²	up to 3,000m²	up to 4,000m ²
Working capacity	29m²/h	29m²/h	83m²/h	125m²/h	170m²/h
Maximum incline mowing area	15° / 27%	15° / 27%	24° / 45%	24° / 45%	25° / 47%
Maximum incline wire on slope	9° / 15%	9° / 15%	10° / 17%	10° / 17%	15° / 27%
Noise level guaranteed	63 dB(A)*	63 dB(A)*	62 dB(A)*	62 dB(A)*	60 dB(A)*
Blade type	3 (Swing back type)				
Cutting width	190mm	190mm	220mm	220mm	250mm
Cutting height adjustment	Manual from 30 to 50mm	Manual from 30 to 50mm	Manual from 20 to 60mm	Manual from 20 to 60mm	Electric from 20 to 60mm
Battery type	Li-ion 18V / 2.5Ah	Li-ion 18V / 2.5Ah	Li-ion 22.2V / 1.80Ah	Li-ion 22.2V / 3.6Ah	Li-ion 22.2V / 5.4Ah
Mowing time per charge	45 min	45 min	40 min	70 min	90 min
Charging time	45 min	45 min	30 min	60 min	45 min
Waterproofing	IPX4	IPX4	IPX4	IPX4	IPX5
Smartphone application	-	Android and iOS	-	-	Android and iOS
Set-up and mowing process	Map & Mow	Map & Mow	Set-Up Wizard	Set-Up Wizard	Set-Up Wizard
Amazon Alexa connectivity	-	Yes	-	-	-
Docking station position	Corner & Edge	Corner & Edge	Edge only	Edge only	Flexible
Boundary wire and pegs supplied	125m / 180 pegs	125m / 180 pegs	200m / 200 pegs	300m / 300 pegs	-
Length x width x height	445 x 364 x 202mm	445 x 364 x 202mm	635 x 550 x 287mm	635 x 550 x 287mm	710 x 550 x 301mm
Weight	8.0kg	8.1kg	11.6kg	11.9kg	13.8kg

^{*}Guaranteed sound power level in accordance with 2000/14/EC - 2005/88/EC.

World of Honda Power Products

Our Power Product range now offers a choice between clean Honda 4-stroke engines and cutting-edge electric motors powered by our Universal Battery System. That's because we're committed to making our products as user-friendly, fuel-efficient and reliable as we can - all without compromising performance. So however you prefer to work, there's a Honda Power Product for you.



Power you rely on

Quiet, dependable and always ready to help, our comprehensive range of generators is trusted around the world. From equatorial jungles to research posts in the Arctic Circle, they provide versatile, powerful and reliable performance at a moment's notice. If you're looking for a backup power supply for your home or need assistance with outdoor activities, contact your local dealer and discover what our generators can do for you.






SERVICE

EXPERTISE

You deserve complete confidence that you've made the right choice, long after you've made the purchase. That's why we appoint our **Honda Authorised Dealers** with as much care as we build into our products.

Look for the seal of quality when you buy your Honda, or call 0345 200 8000** and we'll find the closest to you.



Our Authorised Dealers not only feature a comprehensive display of Honda products to see and touch, but they know our product range inside-out. Every one follows an extensive Honda training programme with regular refresher courses - so you can trust in their valuable advice and experience to help you choose the product that's just right for you and your needs.



As well as offering the highest levels of after-sales service, our Authorised Dealers' factory-trained technicians perform a full Pre-Delivery Inspection (PDI) on every machine, and are fully equipped to keep your product in peak condition with cost-effective servicing. Of course, you can also be assured that only high quality, genuine Honda parts are used, with access to our 24hr parts delivery service for fast and efficient turnaround.



Our Authorised Dealers are true experts in their field, often with years of first-hand experience under their belt. In fact, their knowledge and experience plays an important role in making sure that our Research and Development team is given feedback from our customers, so we can ensure that new and improved models continue to meet your future needs too.

Unrivalled quality, for peace of mind

There's a simple reason why you'll see so many old Honda products still in use. Ours are built better, to last longer.

That's not just an idle promise. It's fact. Our enviable reputation for durability and reliability is supported by our cast iron warranty, covering both parts and labour.

Our warranty maintains the same value throughout its lifetime too - meaning the last day of cover is exactly the same as the first: solid and dependable.

Core Range



Izy Handheld Riding Mower



Robotic Mower Electric Range



Garden Range









Honda (UK)

Cain Road, Bracknell, Berkshire, RG12 1HL United Kingdom Honda Contract Centre 0345 200 8000 www.honda.co.uk

These specification details do not apply to any particular product which is supplied or offered for sale. The manufacturer reserves the right to vary their specification, including colours, with or without notice at such times in such manner as they think fit. Major as well as minor changes may be involved. Every effort, however, is made to ensure the accuracy of the particulars contained in this brochure. Consult the Dealer with whom your order is placed for details of the specification of any particular product. This publication shall not constitute in any circumstances whatsoever an offer by the Company to any person. All sales are made by the Distributor or Dealer concerned subject to and with the benefit of the standard Conditions of Sale and Warranty given by the Distributor. While efforts are made to ensure specification accuracy, brochures are prepared and printed several months in advance of distribution and consequently cannot always immediately reflect either changes in specification or in some isolated cases the provision of a particular feature. Customers are always advised to discuss specific details with the supplying Dealer, especially if a selection is dependent upon one of the features advertised.